



# ADVANCED DESIGN THAT'S BETTER ALL ROUND

#### High performance & contemporary styling that lets more of the outdoors in.

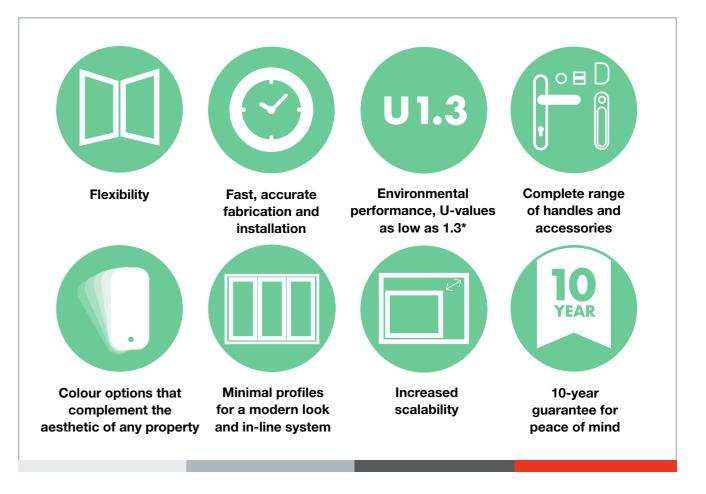
The fashion for bi-fold doors shows no sign of slowing down. Why would it, when it offers all that extra natural light the whole year round and the added advantage of throwing open a 'glass wall' to let the outside in during the summer months?

So to give you even more of that bi-fold 'wow' factor we've introduced the StudioGlide®. With so many options and configurations to choose from, StudioGlide® meets your needs exactly. Dual colour and multiple threshold options. Double or triple glazing... the choice is practically limitless.

Not to mention, of course, the improved sight lines, increased door sizes and slimmer profiles that come as standard with this breakthrough bi-fold design.

All easily fabricated and quick to install with a full 10-year guarantee against warping and frame failure for your complete peace of mind.

# WHY CHOOSE STUDIOGLIDE?



#### The high-performance aluminium bi-fold.

StudioGlide® isn't just a winning combination of high performance and thermal efficiency. Quality materials and advanced design make for a smooth, reliable sliding mechanism and frames that won't expand or contract, whatever extremes the weather throws at them.

Temperatures indoors are kept comfortable too, with a thermal break in the frame that reduces heat loss and high-spec energy efficient glass to reduce energy bills even further



\*1.3 W/m²k for triple glazing


# A PRODUCT OF INTELLIGENT DESIGN


StudioGlide® has been developed for use in a wide range of domestic and commercial properties. Whatever you use it for, its flexibility and versatility make it the ideal choice. Clever features like doors that can be fitted to open inward or outwards using the same profile make life easier at the planning stage and during installation.

There's a choice of 'fully weathered' or 'low level' thresholds, complete with integrated locking solutions. Even an adjustable jamb that lets you make fine adjustments to get the perfect fit.

#### Glazing that's clearly better.

StudioGlide® is glazed from the inside for increased security, using purpose designed gaskets to get the best possible seal against the weather. StudioGlide® can take double or triple glazing, with folding sashes accepting 28mm double or 44mm triple glazed units.





#### The secure choice

It might be designed to let the outside in, but not much else gets past StudioGlide®. That's thanks to industry leading security features that give you all the peace of mind that comes with full PAS 24 accreditation.




#### 10-year guarantee

StudioGlide® bi-fold door profiles and door furniture are guaranteed for ten years. That means you get all the assurance of a robust, well-designed, precision-made product that's built to last.



I STUDIOGLIDE SYSTEM GUIDE

# CLASSIC COLOURS TO FRAME THE VIEW



StudioGlide® frames are available in a range of classic colours, complemented by shootbolt and door handles in a wide choice of colours and finishes.

## **STANDARD FRAME COLOURS**



WHITE

White interior









## **DUO COLOUR OPTION**



**GREY** White Interior

#### **HARDWARE COLOURS**











## **SHOOTBOLT HANDLES**





**HARDWARE COLOUR OPTIONS** 







**DOOR HANDLES** 







BRUSHED




# **DOOR CONFIGURATIONS**

## STUDIOGLIDE BI-FOLD DOORS



All options are available, with inward or outward opening doors, extra leaves, additional configurations and a choice of contemporary colours to create a customised 'glass wall' up to a width of 6.5 metres.







number

of sashes





Number of sashes opening to the right

2

All options are available with inward or outward opening doors.

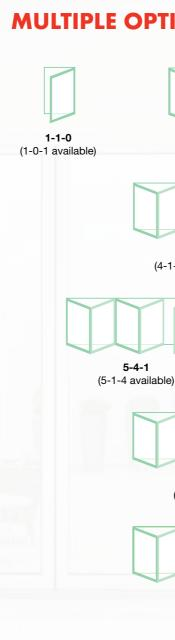
Extra leaves and additional configurations can be chosen, up to the maximum width of six metres.

For spans of more than six metres, multiple doors can be butt-jointed. A project assessment by a qualified structural engineer will be required.

# StudioGlide®

#### **Aluminium bi-fold doors**

#### **MULTIPLE OPTIONS AVAILABLE**







2-2-0 (2-0-2 available)



(3-1-2 available)



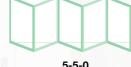
(3-0-3 available)



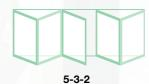
4-3-1 (4-1-2 available)







5-5-0 (5-0-5 available)



(5-2-3 available)

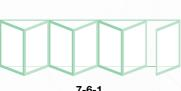


6-5-1 (6-1-5 available)

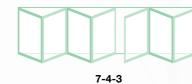


6-3-3





(7-1-6 available)



(7-3-4 available)



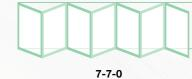
6-6-0 (6-0-6 available)



6-4-2 (6-2-4 available)



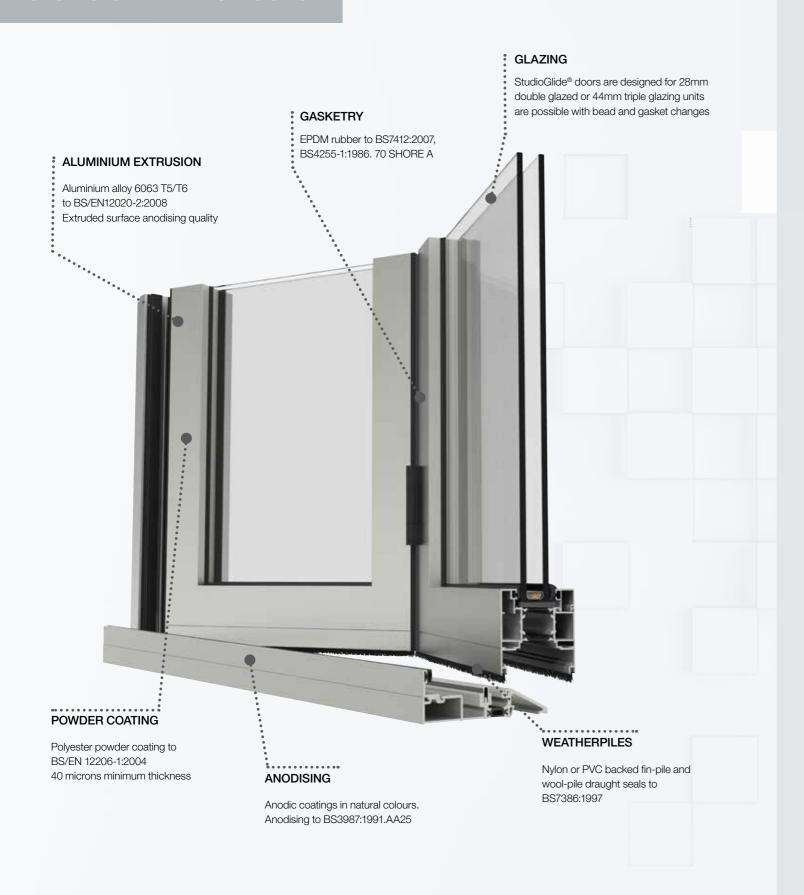
(7-2-5 available)



(7-0-7 available)

# **TECHNICAL INFORMATION**

## STUDIO GLIDE PATIO DOORS



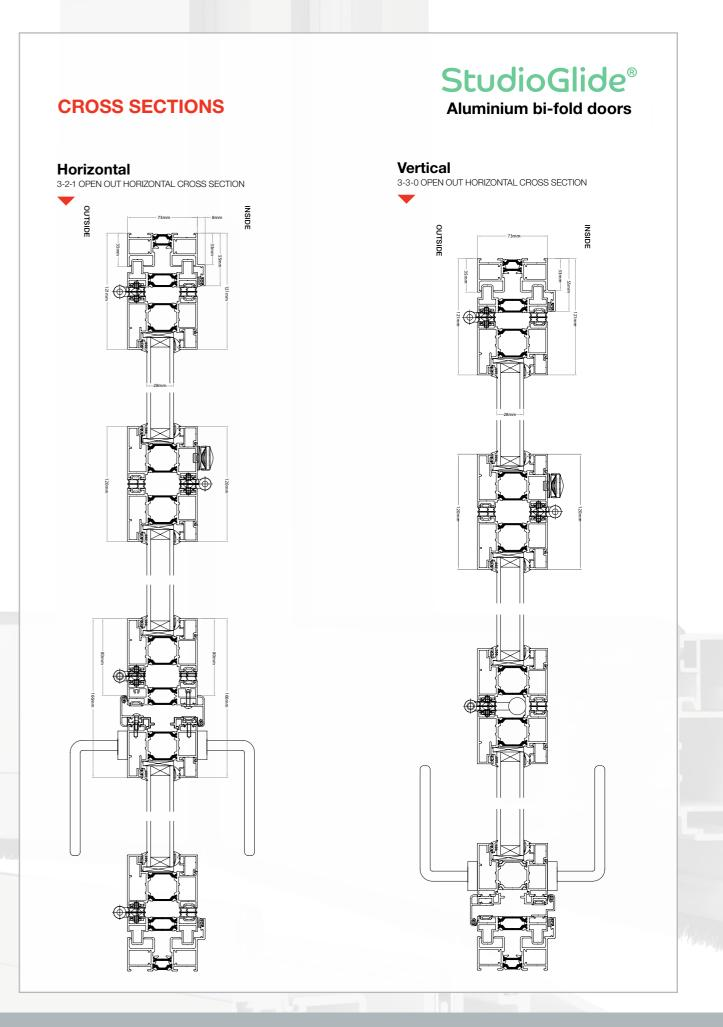


TO | STODIOGETEE STSTEM GOTDE

# **TECHNICAL INFORMATION**

## STUDIO GLIDE PATIO DOORS

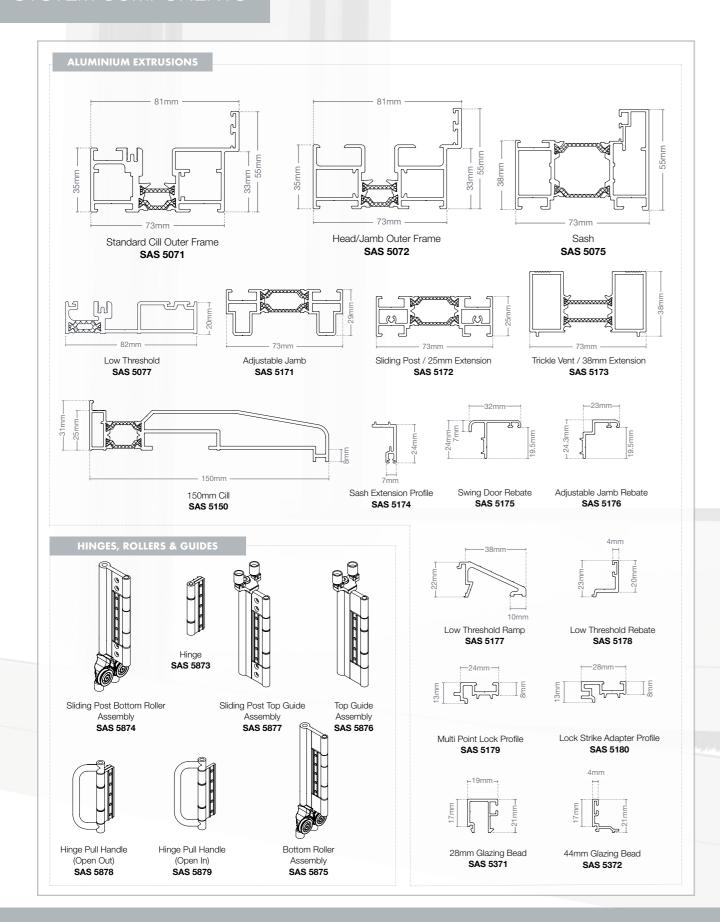




2 | STUDIOGLIDE SYSTEM GUIDE

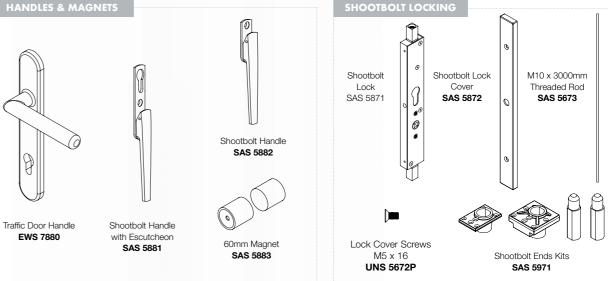
## **TECHNICAL INFORMATION**

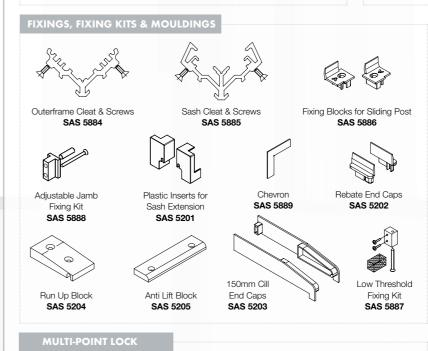
## SYSTEM COMPONENTS

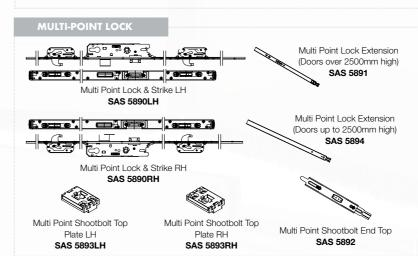


# StudioGlide®

#### **Aluminium bi-fold doors**









Stainless Steel Running Track

SAS 5671



For more information about **StudioGlide**° bi-fold door system from Eurocell, call our customer services team on **0800 988 3047**, or visit **eurocell.co.uk/studioglide** 

Eurocell plc, High View Road, Alfreton, Derbyshire DE55 2DT













eurocell.co.uk

